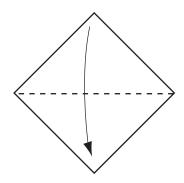
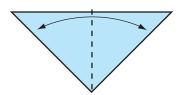
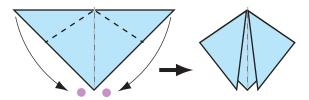
## Orio Omi-Fun www.origami-fun.com



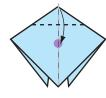
1. Start with a square piece of paper, white side up. Fold in half.



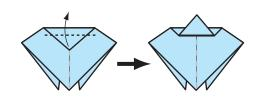
2. Fold this triangle in half, crease well then open.



3. Fold the top 2 corners downwards, but not right to the centre line: leave a little gap.



4. Turn model over. Fold down top corner to the centre point of the model.



5. Now fold this corner upwards, and flatten.

